

A Parent's guide to Google Classroom

Google Classroom is a web-based learning tool that teachers use to post assignments, communicate with students, and provide feedback on student

work. Your child's teacher will be using Google Classroom this year. This guide will provide an overview of Google classroom and introduce you to some tools that you can use to support your child's learning.

Accessing google classroom

Your child can access Google Classroom using a phone (iPhone or Android), tablet, or computer (Mac, PC, or Chromebook). Your child will use their school provided email address to log in to Google Classroom. Parents/carers do NOT have direct access to Classroom but are welcome to log in with their student to review course content.



Visit the iOS App Store on your iPhone or iPad to download the Google Classroom app.



Visit Google Play on your Android phone or tablet to download the Google Classroom App.



Visit Google Play on your Android phone or tablet to download the Google Classroom App.

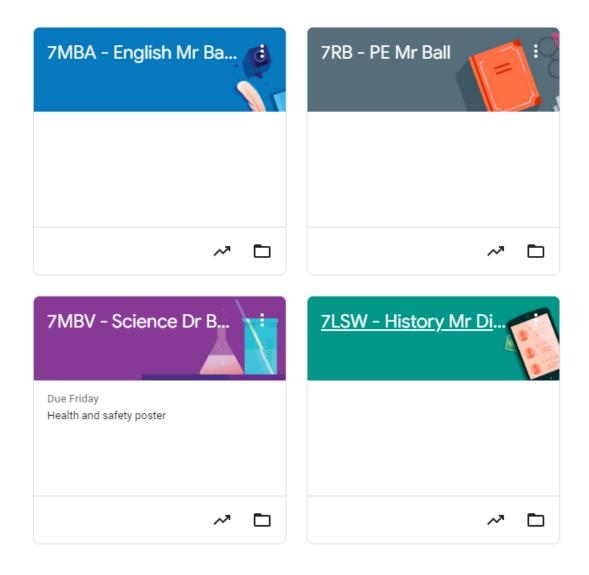
Classroom Home Page

Ask your child to sign in to Google Classroom using their school provided Google account.

The Classroom home screen displays the courses your child is currently taking.

Each class will be displayed as a card (see example below).

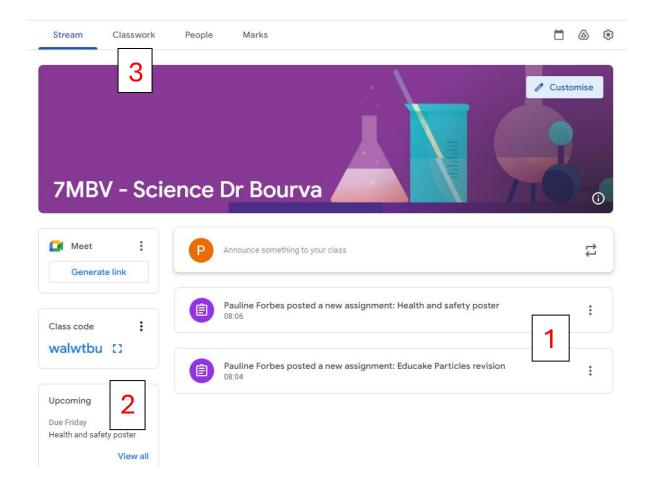
Upcoming assignments will be display on the class card for each class (see example for 7MBV Science)



The Stream page

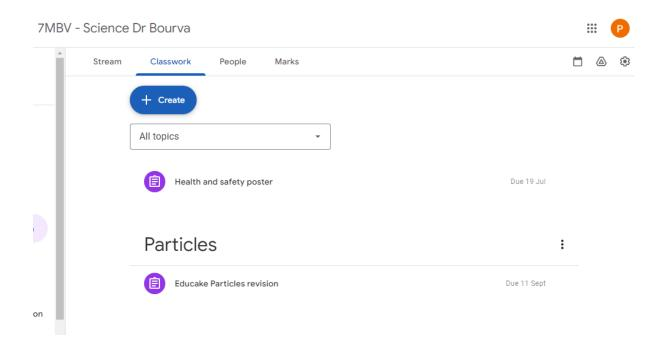
Click on a course card to open a class. You are now on the "stream" page (see 7MBV example below). This is where teachers will post announcements and reminders. Some teachers will allow students to post comments on announcements (as long as they are related to the subject). These comments are visible to all members of the class. Teachers have the ability to moderate and remove comments as necessary.

- 1. Teachers use the stream page to post announcements and reminders.
- 2. The stream page lists upcoming assignments.
- 3. The Classwork page is where assignments are posted.




The Classwork page

Click on classwork at the top of the stream page. This is where class assignments are posted. Your child will spend most of their time on this page, reviewing, and completing course work assigned by the teacher.



Types assignments

Your child will see two main types of assignments on their classwork page.



- 1. Material this is a reference or resource post (e.g. powerpoint used in the lesson). There isn't anything to hand in or submit.
- 2. Assignment Teachers use the assignment post for homework, quizzes, group projects. This will have a due date.

The Assignment page

Click on an assignment listed on the classwork page. The assignment page is full of important information and details about each assignment. Students should carefully read the directions and guidelines posted on this page.

Structure of the atom		Your work Assigned	ed
10 points	Due 19 Jul	+ Add or create	
Draw a labelled diagram of the atom. You need to include the following labels: nucleus protons 		Mark as Done	
neutronselectronsenergy levels		Private comments	3

Add a class comment

2

1. The assignment page lists the due date, number of points, and any files that are needed to complete the assignment.

- 2. If enabled, students can post a class comment to ask for help from their classmates.
- 3. Got a question about an assignment, send a private comment to the teacher!

4. If instructed, students can attach files to send to the teacher. You can attach files from Google Drive or upload files from your computer or camera roll.

5. Don't forget to submit your work!

Guardian Summaries Google

Classroom offers a feature for parents called "guardian summaries". The Guardian Summary includes:

• Missing work — Work not turned in when the summary was sent.

• Upcoming work — Work that's due today and tomorrow (for daily emails) or that's due in the upcoming week (for weekly emails).

• Class activity — Announcements, assignments, and questions recently posted by teachers.



Google Classroom

Weekly summary for Euan

5 Jul – 12 Jul 2024

